

YG872C15R (150V, 10A)

FUJI Diode

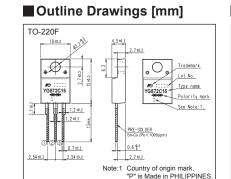
Ultra Low IR Schottky Barrier Diode

Features

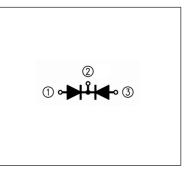
- Ultra Low IR
- Low VF
- Tj MAX = 175°C
- · High reliability at higher temperatures

Applications

- High frequency operation
- DC-DC converters
- AC adapter



Connection diagram



Maximum Ratings and Characteristics

• Maximum ratings (at Ta=25°C Unless otherwise specified)

Item	Symbols	Conditions	Ratings	Units
Repetitive peak reverse voltage	VRRM		150	V
Isolating voltage	Viso	Terminals-to-case, AC.1min	1500	V
Average output current	lo	50Hz Square wave duty =1/2 Tc =144°C	10 *	A
Non-repetitive surge current **	IFSM	Sine wave, 10ms 1shot	125	А
Operating junction temperature	Tj		175	°C
Storage temperature	Tstg		-40 to +175	°C

*Out put current of center tap full wave connection.

**Rating per element

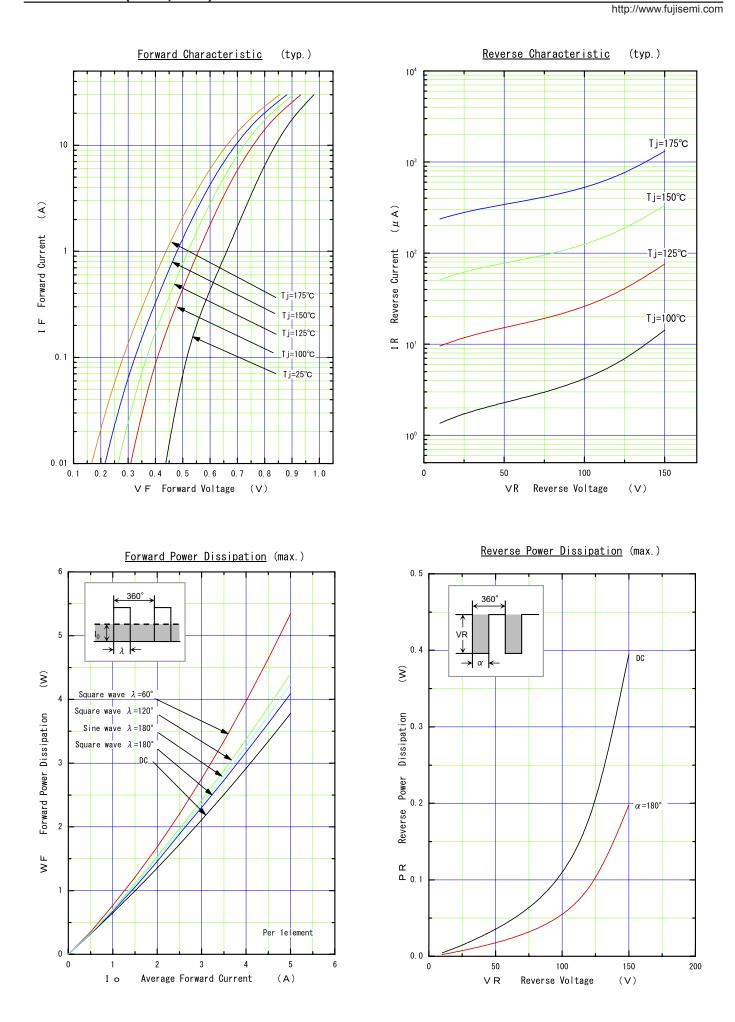
• Electrical characteristics (at Ta=25°C Unless otherwise specified)

Item	Symbols	Conditions	Maximum	Units
Forward voltage***	VF	I⊧ = 5 A	0.86	V
Reverse current***	IR	Vr =Vrrm	15	μA
Thermal resistance	Rth(j-c)	Junction to case	3.5	°C/W

***Rating per element

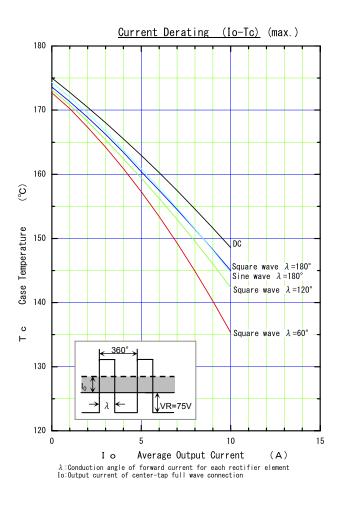
Mechanical characteristics

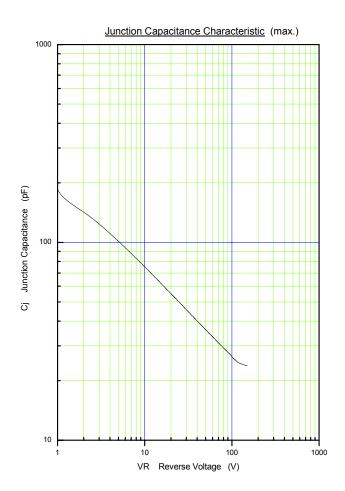
Item	Conditions	Ratings	Units
Mounting torque	Recommended torque	0.3 to 0.5	N•m
Approximate mass		2.0	g

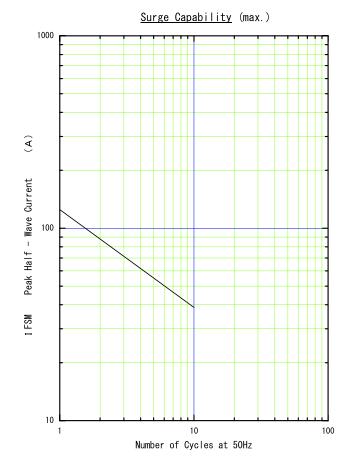


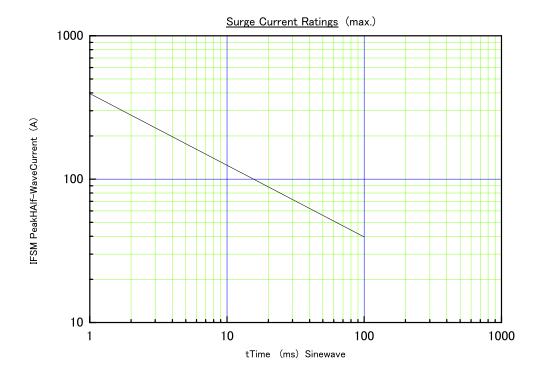
FUJI Diode

http://www.fujisemi.com

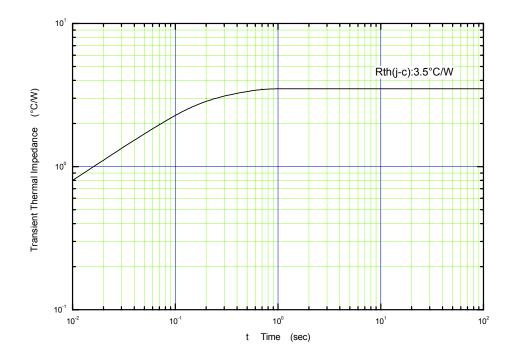








Transient Thermal Impedance (max.)



		WARNING -		
The contents are s		characteristics, data, materials, a for specification changes or othe		
express or implied is (or shall be deen warranty, whether	, under any patent, copyright, tra ned) granted. Fuji Electric Syste	fy the use of Fuji's products for yeade secret or other intellectual pr ems Co., Ltd. makes no represent he infringement or alleged infring ed herein.	roperty right owned by Fuji tation or	Electric Systems Co., Ltd.
products may becc adequate safety m	ome faulty. When using Fuji Electers to prevent the equipment	cing product quality and reliability ctric semiconductor products in y ent from causing a physical injury esign fail-safe, flame retardant, a	your equipment, you are rec y, fire, or other problem if ar	quested to take
 4. The products intro normal reliability re Computers Machine tools 	0	ded for use in the following electr • Communications equipment (i • Electrical home appliances		ent which has Measurement equipment Industrial robots etc.
below, it is imperat such equipment, ta product incorporat • Transportation ec • Traffic-signal con	ive to contact Fuji Electric Syste ake adequate measures such as ed in the equipment becomes fa quipment (mounted on cars and trol equipment oment for responding to disaster	ships) • Trunk commu • Gas leakage c	oval. When using these pro	oducts for oning even if a Fuji's
 6. Do not use produce equipment (withoute of space equipment) Submarine repeated of the submarine repeat	t limitation). t • Aeronautic equipme	nent requiring strict reliability suc ent • Nuclear control equi	.	ivalents to strategic
	2008 by Fuji Electric Systems C alog may be reproduced in any f	o., Ltd. All rights reserved. form or by any means without the	e express permission of Fuj	ji Electric Systems Co., Ltd.
using the product. Neither Fuji Electri	5.	Catalog, ask Fuji Electric Systen ts shall be liable for any injury ca		